

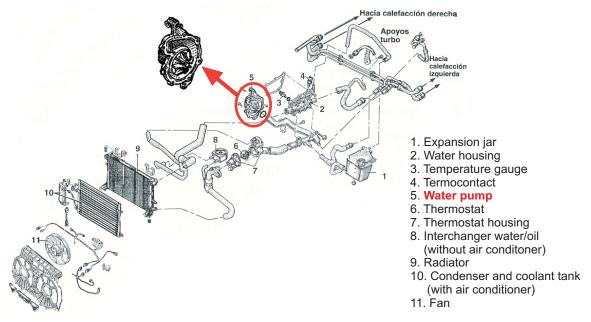
DATE: 28/04/08

TECHNICAL INFORMATION SHEET

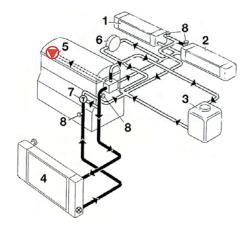
PART NUMBER: 1640



Example of a cooling system from a Renault Espace Diesel

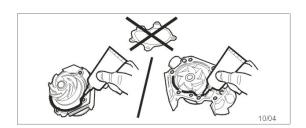


Cooling system scheme



- 1. Right heater block
- 2. Left heater block
- 3. Expansion jar
- 4. Radiator
- 5. Water pump
- 6. Turbocompressor support
- 7. Thermostat
- 8. Bleeder screw

This water pump does not includes gasket, there is a sealant zone over the water pump.



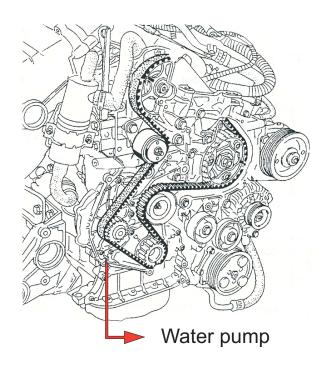


DATE: 28/04/08

TECHNICAL INFORMATION SHEET

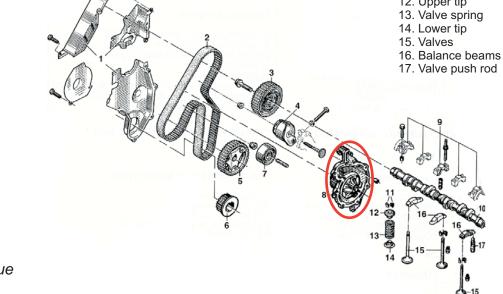
PART NUMBER: 1640

Distribution scheme



- 1. Timing belt housing
- Timing belt
 Camshaft sprocket
- 4. Tensile roller
- 5. Injection pump sprocket6. Crankshaft sprocket

- 7. Roller guide8. Water pump
- 9. Camshafts supports
- 10. Chamshaft
- 11. Semicones
- 12. Upper tip



I	Or	q	u	e

ITEM	daN.m	
Water pump	2	